

MUNICIPAL SOLID WASTE MANAGEMENT Course: B.E Civil Engineering Course Code: 010E 801 Course Module Prepared by Dr. G.Senthilkumar Associate Professor Department of Civil Engineering Annamalai University



What is solid waste ?

Solid waste is defined as the unwanted matter which is generated by the society that does not have any economic value from the point of view of first owner.

Why and where it is generated ?

- The consumption of resources is the reason for the generation of waste.
- If is generated in the places where human activities prevail.

Per capita waste generated in India – 0.25 to 2.5 kg/ day

What is solid waste management ?

It is defined as the discipline associated with control of generation, storage, collection, transport or transfer, processing and disposal of solid waste materials in a way that best addresses the range of public health, conservation, economics, aesthetic rengineering and other environmental considerations.

Goals

3

- To indicate the direction and desired outcome of solid waste
- It gives overall and explicit purpose to the system or special programs and facilities provided and management particles interns of end result.

Øbjectives

- To reduce the adverse impact on the environment
- To consider material flow in the society
- Reduction in raw material use
- Reduction in solid waste quality
- Reuse of materials
- Recovery of material and energy
- Day to day solid waste management



Categorization

Categorization of solid waste can be

- based on material
- based on hazard potential
- based on source of generation

Types of solid waste

- Garbage
- Ashes and residue
- Combustible and non-combustible
- Bulky waste
- Street waste
- Biodegradable and non-biodegradable
- Dead animals
- Abandoned vehicles
- Construction and demolition waste
- Farm waste
- Hazardous waste Dr.G.Senthilkumar, Dept.of Civil Engg., Annamalai University
- Sewage waste



Sources of solid waste

5



- Agricultural
- Hospital



To remember

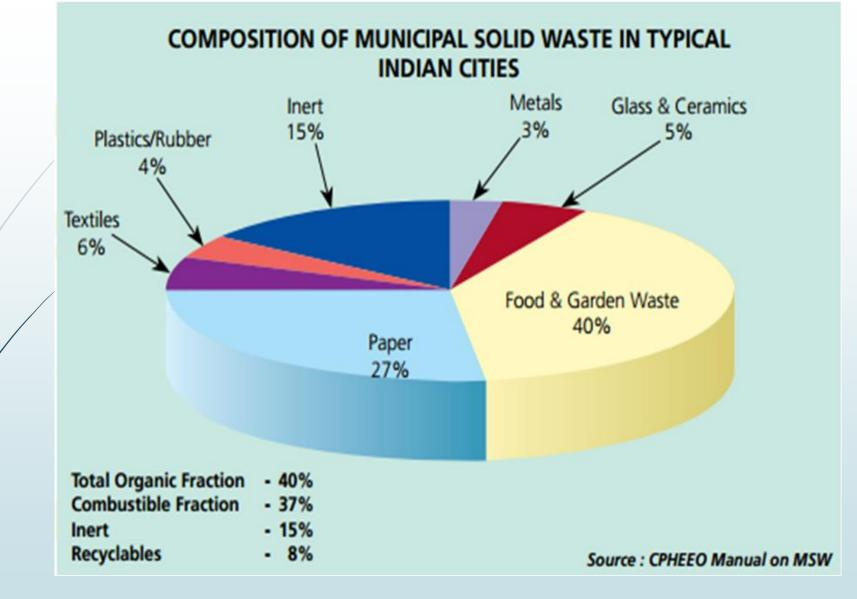
The quantity, quality and composition of waste depends on the source of waste generation.

Composition of solid waste

6

The composition of municipal solid waste of India is given below in the table in

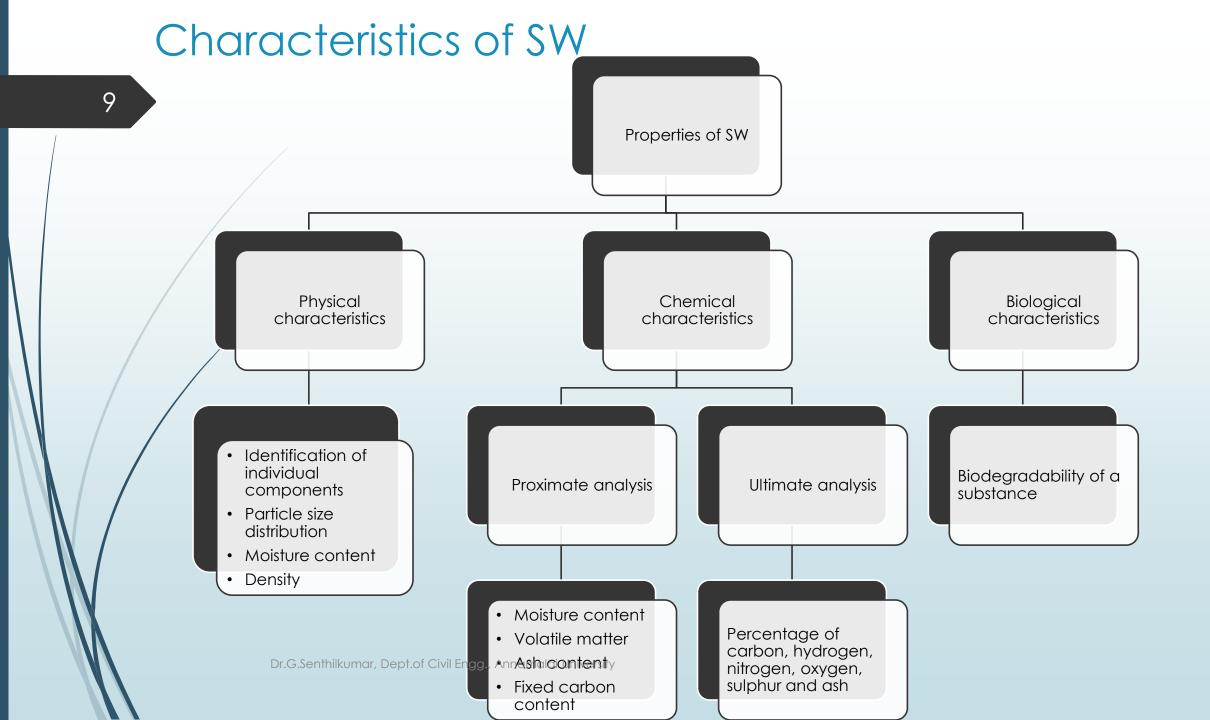
percentage.	Composition	Low income	Middle income	High income
	Organic			
	Food waste	40-80	20-65	6-30
	Paper	1-10	8-30	20-45
	Card board	-	-	5-15
	Plastic	1-5	2-6	2-8
	Textiles	1-5	2-10	2-6
	Rubber	-	-	0-2
	Leather	-	-	0-2
	Yard waste	1-5	1-10	10-20
	Woods	-	-	1-4
	Inorganic			
	Glass	5	5	8
	Aluminium	2	2	-
Dr.G.Senthilkumar, Dept.	of Civil Engg., Annamalai University Inert (ash, dirt, etc,.)	20	15	5



Dr.G.Senthilkumar, Dept.of Civil Engg., Annamalai University

Some important definitions

- 8
- Rubbish : It consists of tin cans, newspaper, packaging materials, bottles, plastics, and yard trimmings i.e. it consists of both combustible and noncombustible matter excluding garbage.
- Garbage : It is a portion of waste that is biodegradable. The biodegradable waste that is generated from the kitchens, restaurants and markets.
- Trash : It is the combustible portion of the rubbish.
- Discarded materials : The solid waste which remains after the materials are removed for recycling, reuse and composting.
- Reuse : Reusing a product for the same application for which it is originally intended.
- Recycling : A terminology used to represent the processing of recovered material to make them as raw material for new applications.
- Remanufacturing : it is the restoration of the product which has the same characteristics as that of the new one.
- Recovery : Segregation and using the product for other purpose for reusing, recycling, and remanufacturing is called recovery of materials. The recovered materials will have some economic values.
- Refuse : It is the solid waste reject coming out of human practises.
- Litter : The collection of street sweepings at one point is called as litter.



Moisture content

10

- Moisture content is the water content present in a substance.
 - It can be calculated by using the below formula.

Moisture Content

$$MC = \frac{w - d}{w} \times 100$$

w = wet weight d = weight after drying

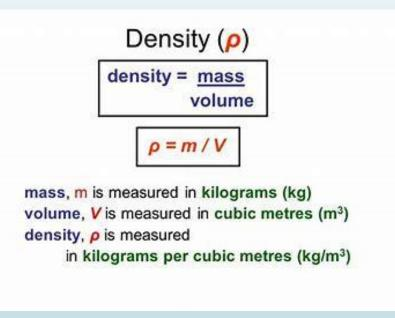
Dr.G.Senthilkumar, Dept.of Civil Engg., Annamalai University

Typical moisture content of MSW

	Component	% Range	% Typical
	Food waste	50-80	70
	Paper	4-10	6
	Cardboard	4-8	5
	Plastics	1-4	2
	Textiles	6-15	10
	Rubber	1-4	2
	Garden trimming	30-80	60
	Wood	15-40	20
	Tin cans	2-4	3
	Leather	8-12	10
	Glass	1-4	2
	Non ferrous metals	2-4	2
Dr.G.Se	Dirt, ashes, enthilkymgr, Dept.of Civil Engg., Anno bricks	6–12 Imalai University	8

Density of SW

- The density of the solid waste plays an important role in the solid waste management.
- It is influenced by the geographical location, season of the year, length and time of storage.
- The general formula for density is



Dr.G.Senthilkumar, Dept.of Civil Engg., Annamalai University

Component	Range (kg(m)/m³)	Typical
Food waste	120-480	290
Paper	30-130	85
Cardboard	30-80	50
Plastics	30-130	65
Textile	30-100	65
Rubber	90-200	130
Leather	90-260	160
Garden trimming	60-225	105
Wood	120-320	240
Miscellaneous organics	90-360	240
Glass	160-480	195
Tin cans	45-160	90
Non ferrous metal	60-240	160
Ferrous metal	120-1200	320
Dirt, ash, brick	320-960	480
MSW (uncompacted) Dr.G. Senthilkumar, Dept.of Civil Engg., Annamo	alai University 90-180	130
MSW (compacted)	180-450	300

Proximate analysis

- The proximate analysis includes
 - ➤ Moisture loss of moisture when heated to 105° C for 1 hr.
 - Volatile combustion matter loss of weight on ignition at 950° C
 - > Fixed carbon residue left after volatile matter is removed
 - > Ash weight of residue after combustion in an open crucible

Component	Value, percent Typical
Moisture	20
Volatile matter	53
Fixed carbon	7
Glass, metal, ash	20

Dr.G.Senthilkumar, Dept.of Civil Engg., Annamalai University

Ultimate analysis

- It involves the determination of percent of C, H, N, O, S and ash.
- It is used to define proper mix of waste material to achieve suitable C/N ratio for biological conservation process
- It also includes the determination of the presence of halogens

Elemental analysis	%
Carbon	47.36
Hydrogen	6.25
Oxygen	39.25
Nitrogen	0.85
Sulfur	0.19
Ash	6.10

Dr.G.Senthilkumar, Dept.of Civil Engg., Annamalai University

Energy content of SW

	Component	Range (kJ/kg)	Typical
	Food waste	3500-7000	4650
	Paper	11600-18600	16750
/	Cardboard	13950-17450	16300
	Plastics	27900-37200	32600
	Textile	15100-18600	17450
	Rubber	20900-27900	23250
	Leather	15700-19800	17450
	Garden trimming	2300-18600	6500
	Wood	17450-19800	18600
	Miscellaneous organics	11600-26000	18000
	Glass	100-250	150
	Tin cans	250-1200	700
	Ferrous metal	250-1200	700
	Dirt, ash, brick	2300-11650	7950
	Dr.G.Senthilkumar, Dept.of Civil Engg., Annam	9300-12800	10500

17

If the energy values are not available, the approximate value of energy content of MSW can be estimated using the Modified Dulong equation.

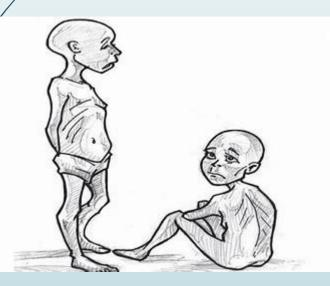
Energy in
$$\left(\frac{kJ}{kg}\right) = 337C + 1428 \left[H - \frac{O}{8}\right] + 9S$$

Where,

C is the percentage of carbon, H is the percentage of hydrogen, O is the percentage of oxygen, and S is the percentage of sulphur.

Common illness associated with MSW

- 18
- Tenia versicola, diarrhoea, jaundice, Tenia cruris, cholera, skin diseases, malaria, chicken pox, dysentery and typhoid are few common health hazard for humans.
 - The batteries and automobile products posses Hg, Cd, Ni, Ar, Zn, Ba etc., which are highly toxic carcinogenic causing staining of fingers, teeth, hair, general weakness, fatigue and nasal irritation.



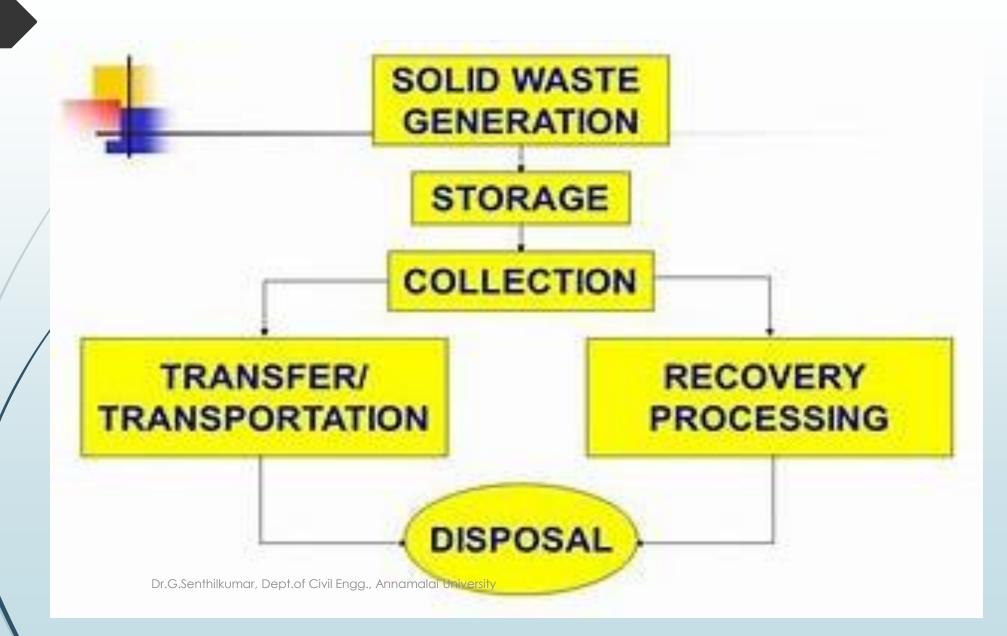
Dr.G.Senthilkumar, Dept.of Civil Engg., Annamalai University



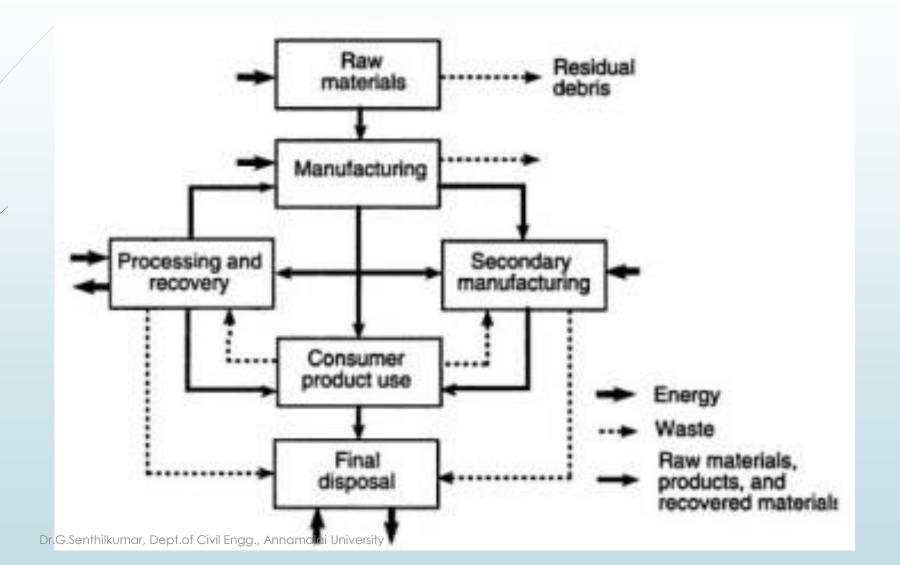
Legal Requirements

- Law of torts
- Indian Penal Code [Chapter XIV- section 268 to 294 A], 1860
- Code of Civil Procedure [Section9,91 to 93], 1908
- Constitution of India [Part 4 & 9], 1950
- Code of criminal procedure [Chapter 10], 1973
- Water (Prevention and control of pollution) Act, 1974
- Air (Prevention and control of pollution) Act, 1981
- Environmental Protection Act [Section 29], 1986
- CRZ Notification, 1991
- Hazardous waste (Management and handling) Rules, 1998
- Bio medical waste (Management and handling) Rules, 1998
- Recycled plastics (Management and handling) Rules, 1999
- Municipal solid waste (Management and handling) Rules, 2000
- Solid Waste Management Rules 2016

Functional elements of SWM



Material flow in society



Storage

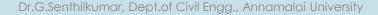
- Storage is an important element in the solid waste management.
- Storage is always accompanied by separation process.
- Storage depends on the quality and quantity of waste generated.
- ► The storage process further depends on:
 - location of bin,
 - size of bin,
 - provision of lid and
 - material of bin.



Basic principles of storage

- Not to throw waste into the neighbour hood area, street, open areas, drains and water bodies.
- Keep biodegradable waste separately in a non corrosive container.
- Keep dry and recyclables in a separate bin.
- Keep all hazardous waste separately.







To make storage effective

- Separating the waste accordingly in different bins.
- Making specific storage plans for households, multi-storeyed buildings, slum locations, institutions, commercial areas, restaurants, hospitals, parks and gardens, markets(vegetable and fruits, fish and meat) and other locations.



The colour of the bin helps in separation of waste.

- Black recyclables
- Yellow toxic waste
- Red non biodegradable
- Green biodegradable

Separation

- Separation is a main process that helps in increasing the efficiency of the solid waste management.
- ► It is based on the size, nature and mass of the waste generated.
- It can be done in two ways
 - Manual separation
 - Mechanical separation
 - It can be done at
 - the site of generation
 - the site of processing

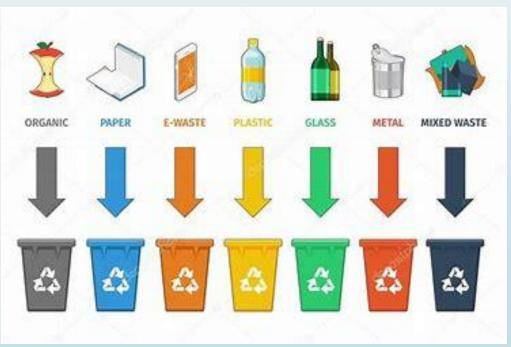


Cont.,



Benefits of segregation of waste

- Waste-to-Wealth
- Reduces waste
- Cleanliness
- Safety and better health
- Cost and time saving in waste management
- Quantum of waste to be land filled will get reduced.



Collection

- 27
- Once the waste is segregated and stored the next step is to collect it.
- This term not only includes the gathering or picking up of solid waste from various sources, but also the handling of these wastes to the location where the content of the collection vehicles are emptied.
- This can be done in two stages
 - Primary collection
 - Secondary collection
- Collection form the households in smaller vehicles or a community bin to the small scale collection vehicles is know as the primary collection.
- The secondary collection is receiving waste from the smaller vehicle and transporting it to the point of recovery or disposal.



Collection sites

- The collection is done form the following sites
 - Curb side
 - Alley

28

- Set out
- Set back

Collection frequency

- The frequency of the collection is the number of times the waste is collected.
 The collection frequency depends on the following parameters
 - Number of population
 - Quantity of waste
 - Type (or) composition of waste
 - Capacity of container

Collection frequency

	Frequency		
Type of locality	Class 1 cities (population > 1 lakh)	Class 2 cities (population 50K - 1 lakh)	
Residential			
Area with high population density	Once / twice a day	Once a day	
Moderate population density	Once / twice a day	Once in 2 days	
Low population density	Once in 2 days	Once in 3 days	
High income area	Once / twice a day	Once a day	
Markets	Once / twice a day	Once a day	
Commercial area	Twice a day	Once a day	
Industrial area	Once a day	Once a day	

Dr.G.Senthilkumar, Dept.of Civil Engg., Annamalai University

Collection type

30

- Collection system may be classified based on mode of operation, the equipment's used, and types of waste collected.
- Based on the mode of operation system, the collection system is classified as given below
 - Hauled container system
 - Stationary container system

 Haul container system (HCS)

 Stationary container system (SCS)



Hauled container system

- Container is moved to disposal site
- Used for construction & demolition waste
- High generation rates (open markets)
- One drive and frequent trips
- The vehicles used in this system are
 - Hoist truck
 - Tilt frame container
 - Trash trailer
- There are two types of HCS
 - Conventional mode
 - Exchange container mode

Advantages

32

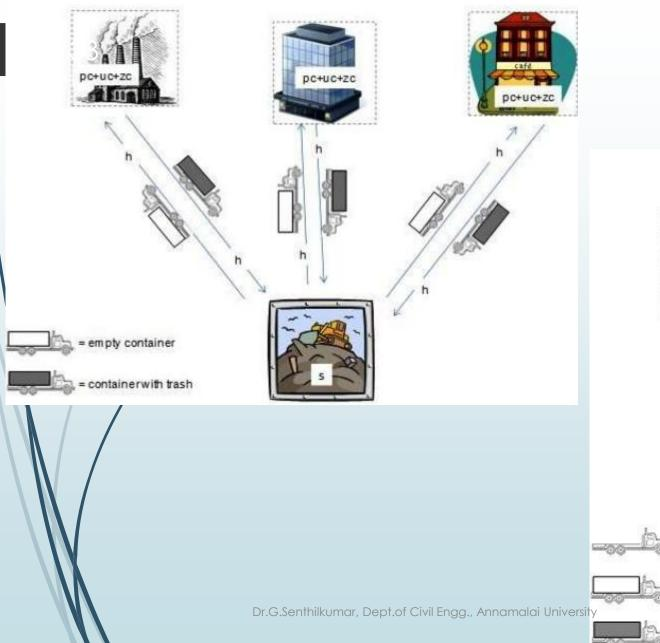
Useful when generation rate is high and containers are large.

- May eliminate spillage associated with multiple smaller containers.
- Flexible. Need more capacity, use a larger container.

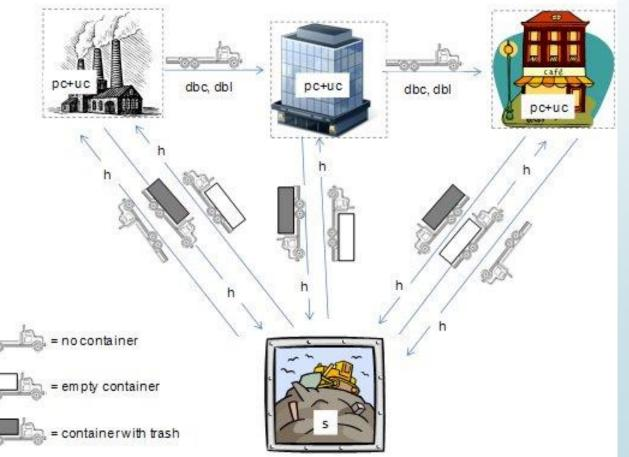
Disadvantages

If the containers are not filled, low utilization rate.

Swap System, No Dispatch

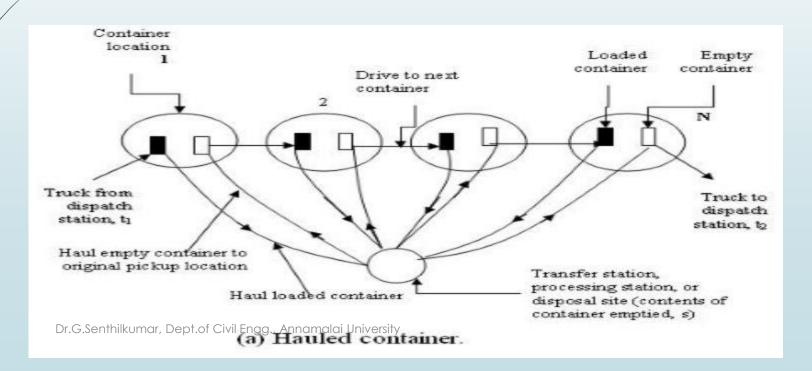


Conventional System, No Dispatch



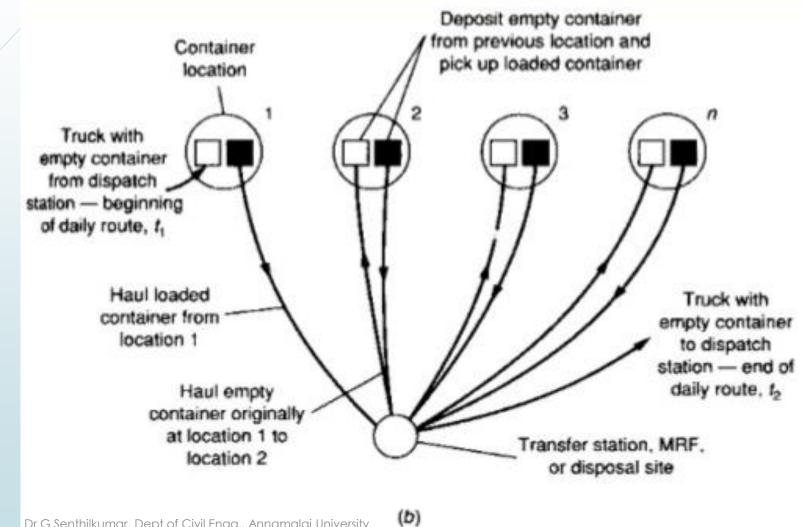
Conventional mode (HCS)

- In this method the truck goes empty form the garage to the first pick up point.
- It collects the filled container and drives to the disposal point to dispose the waste, after which it returns to the same point to keep the empty container.
- Then it drives to the next site to collect the filed container



Exchange container method(HCS)

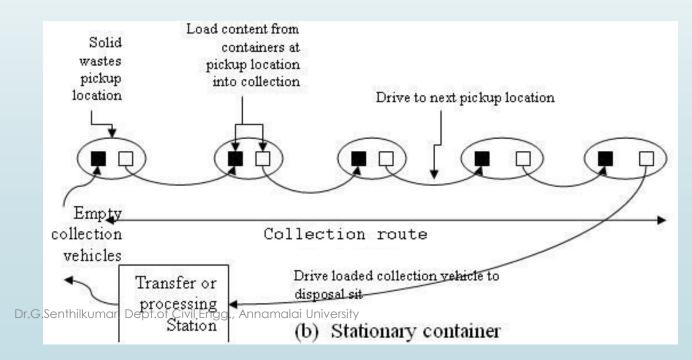
- In this method the truck goes with an empty container form the garage to the first pick up point.
- It exchanges the empty container with the filled container and drives to the disposal point to dispose the waste, after which it returns to the next collection point to keep the empty container.
- In the next collection site, it exchanges the filled with the empty container, and this process continues till the last collection point.
- After emptying the container from last collection point, it travels to the garage with the empty container.
- The advantage in this system compared to that of conventional method is that the number of trips is reduced and the container is cleaned every day.



Dr.G.Senthilkumar, Dept.of Civil Engg., Annamalai University

Stationary container system

- Container remains at site (residential and commercial)
- May be manually or mechanically loaded
- Container size and utilization are important
- This of two types
 - Mechanically loaded collection
 - Manually loaded collection.



Advantages

 Major advantage is that vehicle does not travel to disposal area until it is full yielding higher utilization rates.

Disadvantages

- System is not flexible in terms of picking up bulky goods.
- Wastes e.g. demolition, that make damage the relatively delicate mechanisms.
- Large volume generations may not have room for storing large containers.

Routing

39

Path established by

- Trial and error
- Computer
- Heuristic methods (common sense)

Steps

- Define collection area
- Assign disposal sites if more than one
- Establish daily collection zones collection area divided into sections for daily service established based on compacted volume
- Balance daily vehicle assignments (districting)
- Route vehicles within daily districts
 - Location maps with pertinent info; sources, volume, containers
 - Layout preliminary routes

Routing

40

Rules

- Begin and end near arterial streets
- Start at top of hills
- Work toward disposal site
- Work in congested areas during non-rush hours
- Large quantities first

Analysis of Collection Systems

41

To determine

- Capacity of vehicle
- Number of vehicle required
- Crew size
- Labor required
- Length of workday/week

Look at: (divide collection into specific tasks)

- Pick up time
- Haul time
- At site time
- Off route time
- Container capacity, waste volume generated
- Vehicle compaction factor

Analysis of Collection Systems

- 42
- to develop design data and relationship that can be used universally
- to evaluate both the variables associated with collection activities and the variables related to the particular location
- The activities involved in the collection of solid wastes can be resolved into four unit operations
 - Pickup (Phcs)
 - Haul (h)
 - At-site (s)
 - Off-route (W)

Pickup (Phcs)

- time spent driving to the next container
- the time spent picking up the loaded container
- time required to re-deposit the container after it has been emptied

Pickup (Pscs)

43

 time spent loading the vehicle, beginning with the first container and ending when the last container has been loaded

Haul (h)

- HCS- The time required to reach the location where the waste will be emptied
- SCS The time required to reach the location where the full vehicle will be emptied and continuing until the truck arrives at the location

At-site (s)

The time spent at the site (landfill, transfer station) where the system is unloaded (including waiting time)

Off-Site (W)

- Non-productive activities (Check in, check out, meeting, breaks)
- Typically 15%

Formulae

Thcs = Phcs + s + a + bx

44

Where,

a is empirical haul constant (hr/trip)

b is empirical haul constant (hr/km)

Phcs = Pc + Uc + dbc

Where,

Pc is time required to pick up loaded container (hr/trip)

Uc is time required to unload container (hr/trip)

dbc is average time spent driving between container location (hr/trip)

$$Nd = \frac{[(1 - w)H - (t_1 + t_2)]}{Phcs + s + a + bx}$$

Where,

 t_1 is the time from garage to first container location (hr/day)

 t_2 is the time from last container location to garage (hr/day)

Transfer station

- A transfer station is an intermediate station between the final disposal and the collection point in order to increase the efficiency of the system as collection vehicles and crew remain closer to route.
- The construction of transfer station requires more attention. The following should be consider while selecting the location for a transfer station
 - It should not be in highly traffic area. The route provided for load and unload the waste should be clear.
 - It should not be near populated or residential area.
 - Other factors that affect the selection of transfer station
 - Type of waste received
 - Processed used for recovery of materials
 - The amount of waste to be stored
 - Type of collection vehicle and transfer vehicle used
 - Site topography and access

The types of the transfer station can be classified based on the size

- Small (capacity less that 100 tonnes/day)
- Medium (capacity between 100 to 500 tonnes/day)
- Large (capacity more than 500 tonnes/day)

The components and requirement for a transfer station

- Arrivals and scales
- Tipping, processing and reloading
- Facility
- Basic equipment
- Staffing

An operating transfer station





Volume reduction

- Solid waste volume reduction can take place at several points in the waste management process.
- Volume reduction is the process of reducing the size of the solid waste.
 - It can be done by using either one of the following methods
 - Physical or mechanical volume reduction
 - Chemical volume reduction
 - Thermal volume reduction
 - Biological volume reduction
- Volume reduction can be done
 - At source
 - At central location

- The volume reduction at source can be done by burning, home composting, garbage grinders, compactors, wet pulverising, and pulping.
- The volume reduction at central source can be done by using baling equipment like hammermill, rasps, grinders, presser, shredders, chipper, compactor, incinerator etc,.
- The method of volume reduction depends on the type of waste that needs to be processed.
- Volume reduction has both merits and demerits.
- Merits of volume reduction
 - Reduction in quantity of material
 - Increased life of landfill
 - Economically viable waste management system
- Demerits of volume reduction
 - Poor quality of recyclable materials
 - Difficulty in segregation and sorting
 - Bio-degradable material

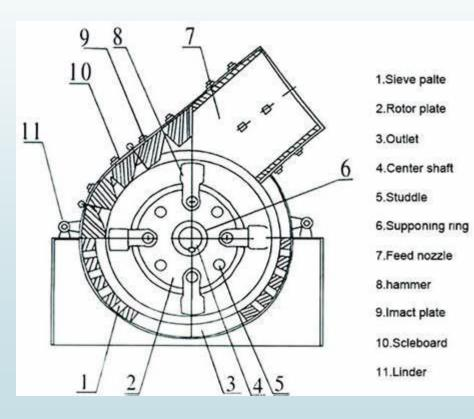
Physical volume reduction

50

- The process of physical volume reduction includes the following methods
 - Compressive force
 - Tensile force
 - Shear force



Dr.G.Senthilkumar, Dept.of Civil Engg., Annamalai University Hydraulic car compactor



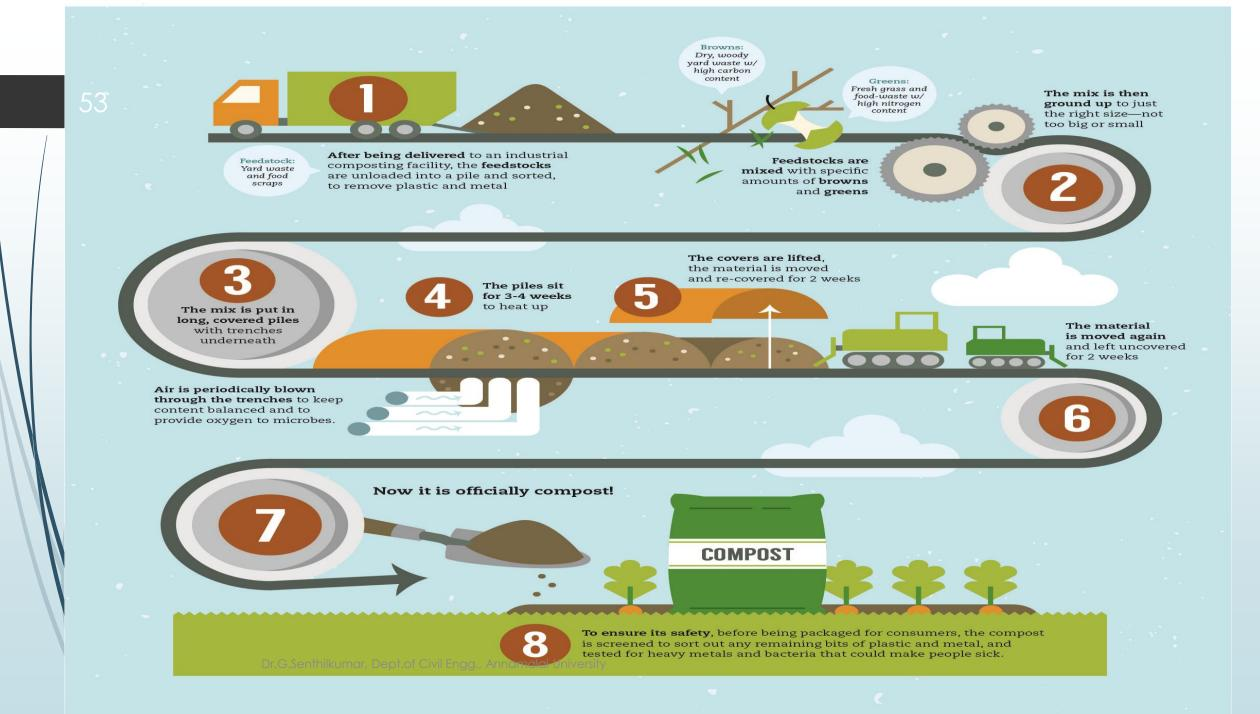
Hammer mil cross section

chemical volume reduction

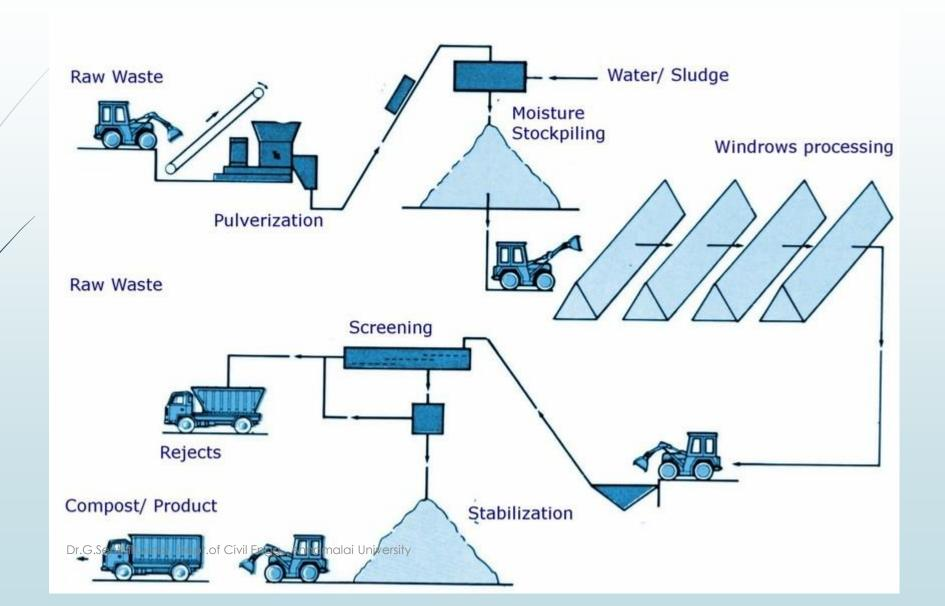
- The process of chemical volume reduction involves the usage of chemicals which is a secondary pollutant.
- It can only be adopted when there is no other option available for the treatment of waste.
- This process is generally adopted to treat the industrial waste.
- It is not that very advisable since one form of waste is converted into another form.

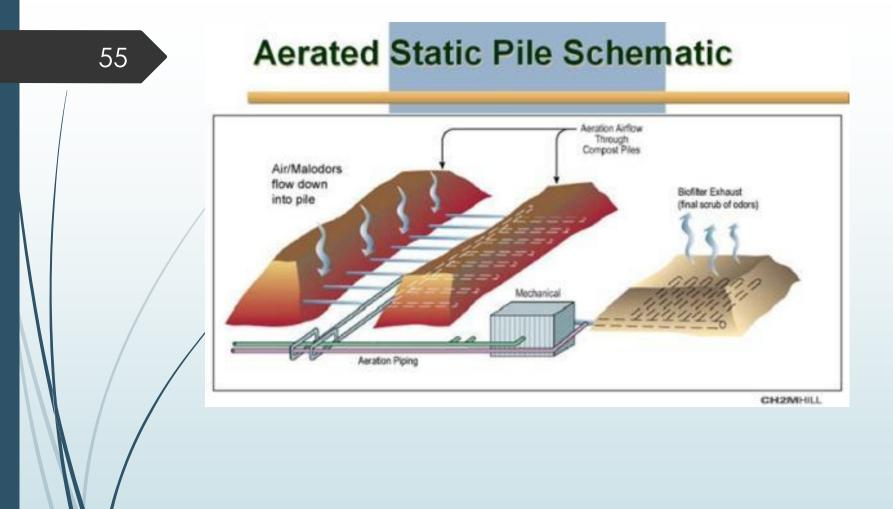
Biological volume reduction

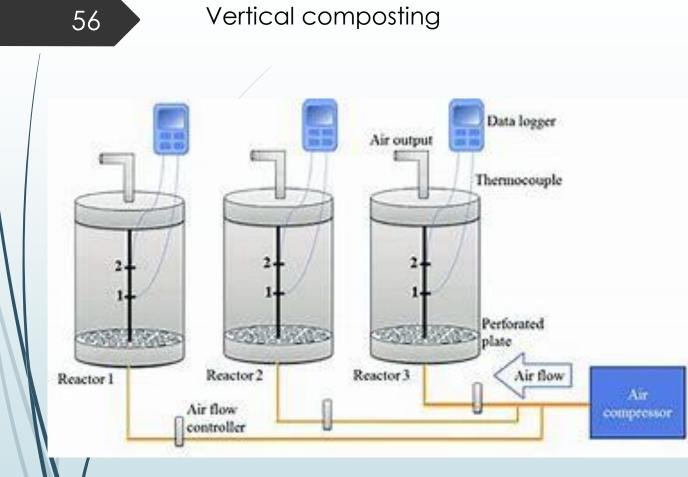
- The biological volume reduction process refers to the composting of biodegradable waste under aerobic or anaerobic conditions.
 - The process of composting can be done both at source and at centralized location.
 - The compositing process can be done at large scale by using the following methods
 - Windrow composting
 - Aerated static pile composting
 - In vessel composting system
 - Vertical composting reactor
 - Horizontal composting reactor
 - Rotating drum



Windrow composting







Rotating drum



Thermal volume reduction

- The process of burning the solid waste involves the chemical reaction due to the heat applied.
- This method of destruction was believed to be the most effective way of handling the municipal solid waste.
- The thermal destruction process can be done by using the following the methods.
 - Open burning
 - Incineration
 - Pyrolysis
 - Gasification
 - Plasma Arc gasification

Thermal volume reduction

- The process of burning the solid waste involves the chemical reaction due to the heat applied.
- This method of destruction was believed to be the most effective way of handling the municipal solid waste.
- The thermal destruction process can be done by using the following the methods.
 - Open burning
 - Incineration
 - Pyrolysis
 - Gasification
 - Plasma Arc gasification

Open burning

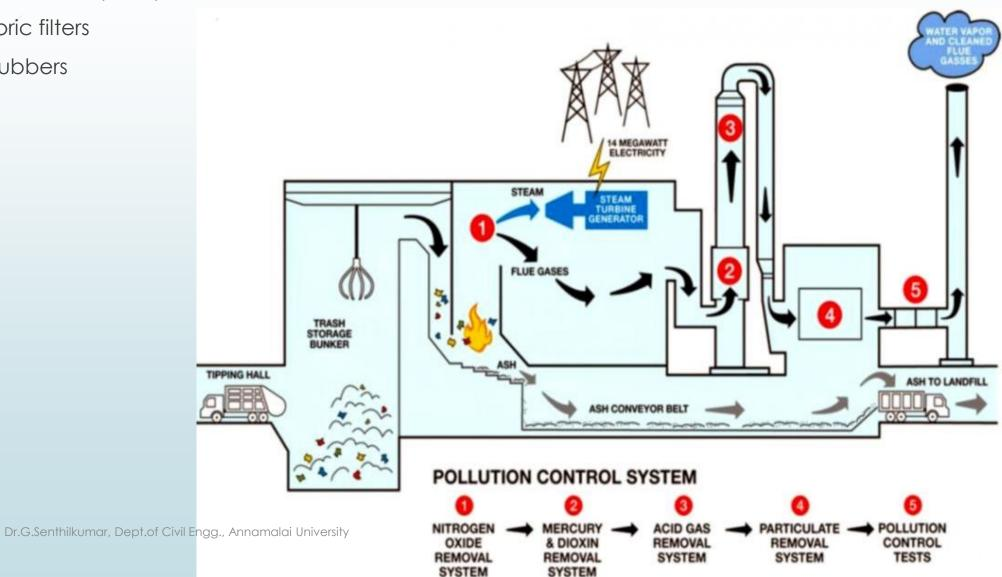
- Open burning is the most common process of solid waste destruction then and now.
- Since the temperature generated in this process is not high enough for complete combustion, this creates a nuisance o the environment.
- This type of destruction is banned in most of the developed and developing countries.



Incineration

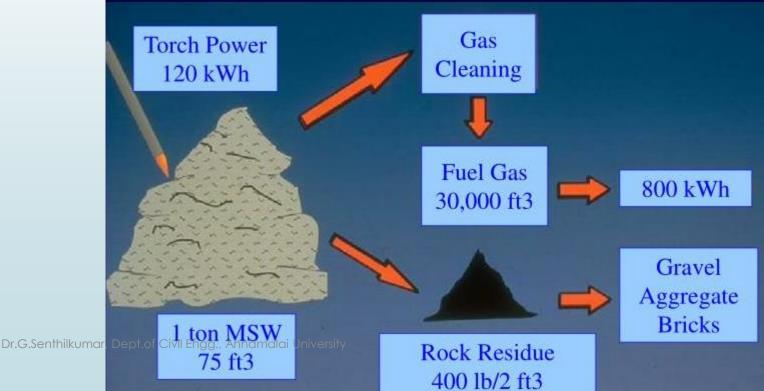
- It is a chemical reaction in which carbon, hydrogen and other elements in the waste mix with oxygen in the combustion zone and generates heat.
- It is a controlled process in which the waste is burnt and converted into gases and residue containing a little or no combustible material.
- The working temperature of incineration plant varies from 900°C to 1100°C
- The types of incineration methods are
 - Mass burning system
 - Modular incineration
 - Fluidized- bed incinerator
 - Multiple hearth incinerator
 - Rotary kiln incinerator
 - Liquid injection incinerator
 - Catalytic combustion incinerator
 - Waste-gas flare incinerator
 - Direct flame incinerator

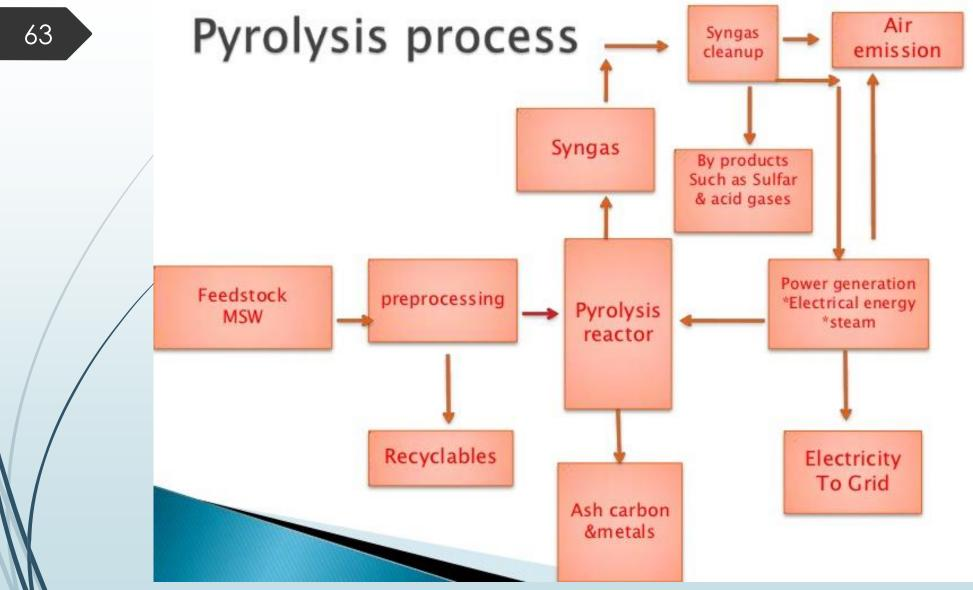
- The process of incineration causes air pollution, thus the following air pollution controlling equipment should be taken
 - Electrostatic precipitator
 - Fabric filters
 - scrubbers



Pyrolysis

- It is the thermal decomposition of organic material at elevated temperature in the absence of oxygen.
- It involves the simultaneous change of chemical composition and irreversible physical change.
- The working temperature is 1200°F to 2200°F
- The end product of this method is black carbon.

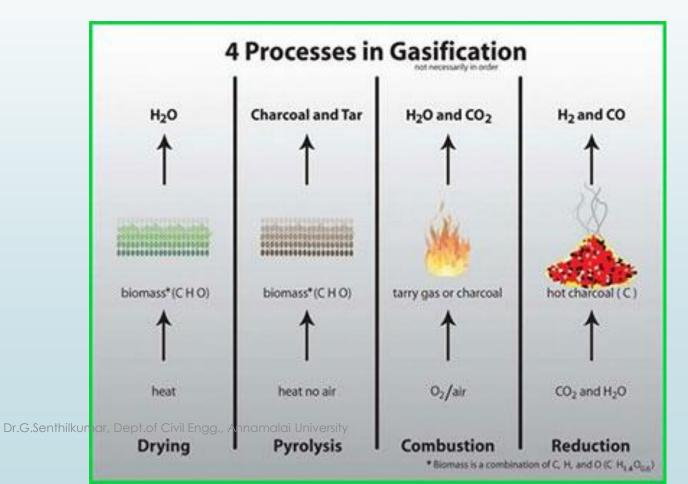


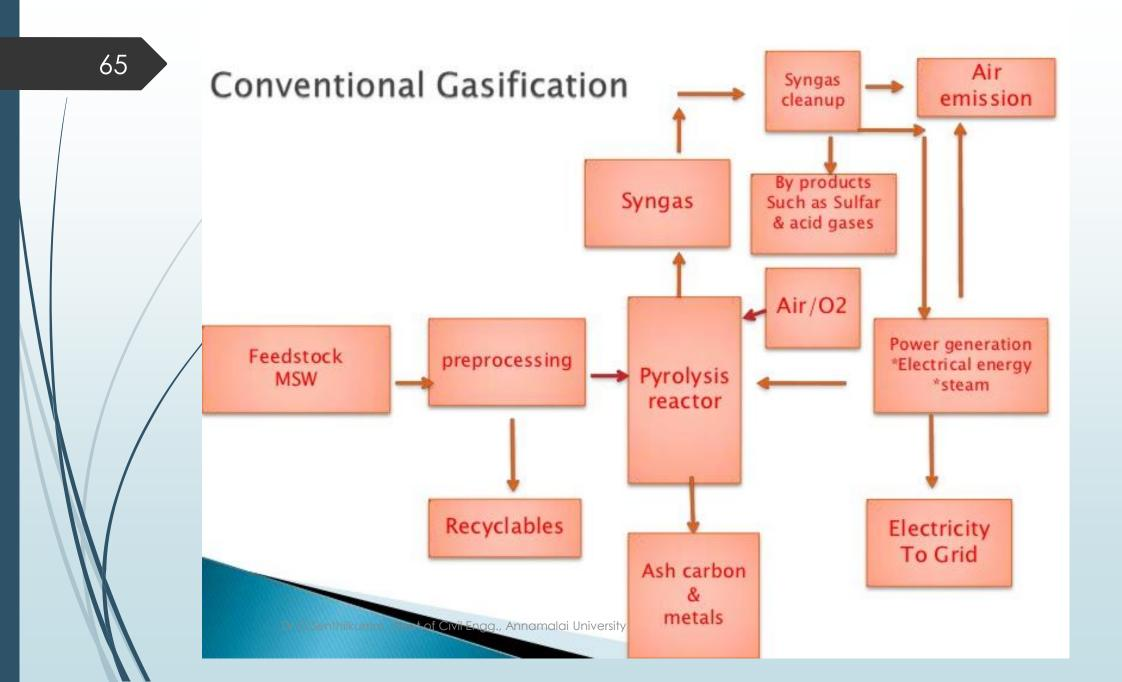


Dr.G.Senthilkumar, Dept.of Civil Engg., Annamalai University

Gasification

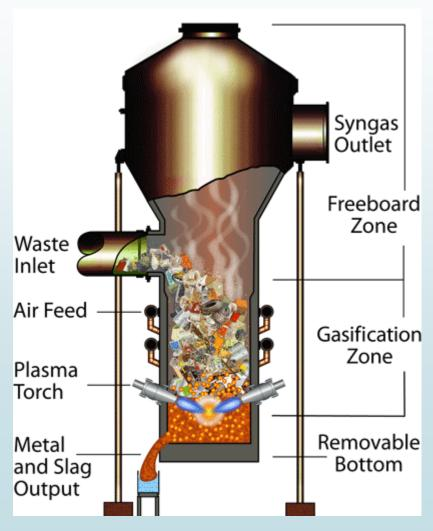
- It is the process which converts the carbonaceous products into syngas using limited supply of air (oxygen).
- The temperature range is between 1450°F to 3000°F. Steam may also be sometimes injected into the reactor to promote CO and H₂.

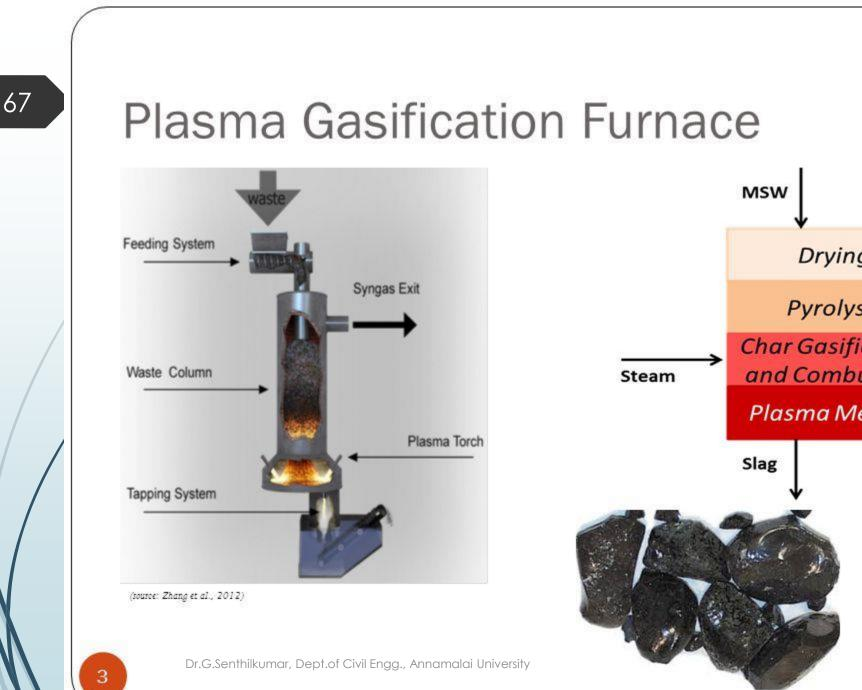


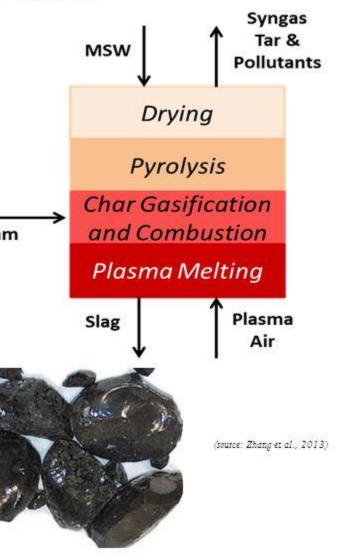


Plasma Arc Gasification

- 66
- It is a high temperature pyrolytic process which converts the organics of the solid waste into syngas, inorganic residues and minerals.
- The by-product is a rocky glass material known as vitrified glass is made.
- The temperature range is between 7200°F to 12,600°F.
 It is produced by using an electric arc in a torch where the gas is converted into plasma.





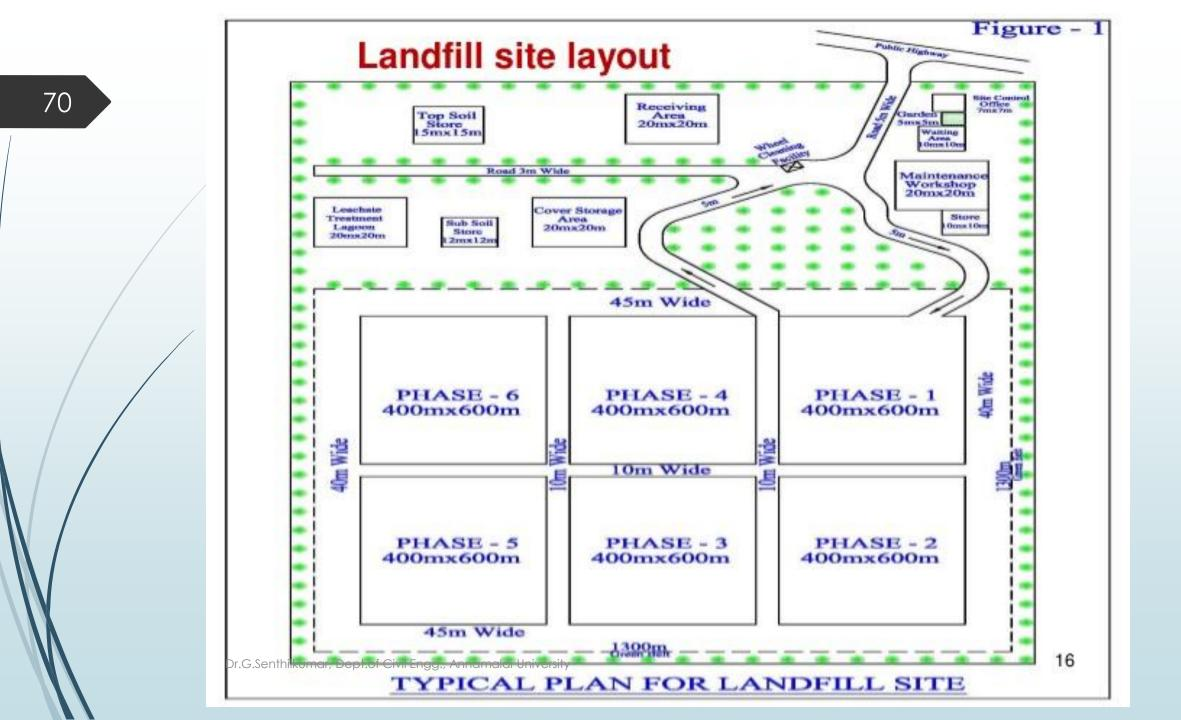


Secured landfill

- 68
- Landfilling is of two types based on the waste dumped in it.
 - Sanitary landfill
 - Secured landfill
- The sanitary landfill is for dumping the municipal solid waste where as the secured landfill is for the hazardous waste.
- The process of landfilling has been proved to be hazardous to the nature and steps are been taken for the process of reclamation.
 - The landfill construction and maintenance plays a major role. The laws laid by the Central Pollution Control Board should be followed properly.

- The following should be considered while designing and constructing the landfill
 - Characterization of waste
 - Design of impervious liner
 - Reclamation of leachate
 - Construction of landfill
 - Operation of landfill
 - Environmental monitoring
- The major elements of landfills are
 - HDPE liner
 - Leachate collection well and pipe network
 - Earth moving machineries
 - Site office
 - Workshop
 - Green belt

- The green belt of minimum 10m around the landfill is recommended by the CPCB.
- It acts as a natural barrier by protecting from noise, air, water and land pollution.



- Landfill liner plays an important role as a barrier that protects the nearby land from the pollution.
- Thus a proper thick liner should be laid.

Typical Section of landfill (US EPA)



Secure Landfills

